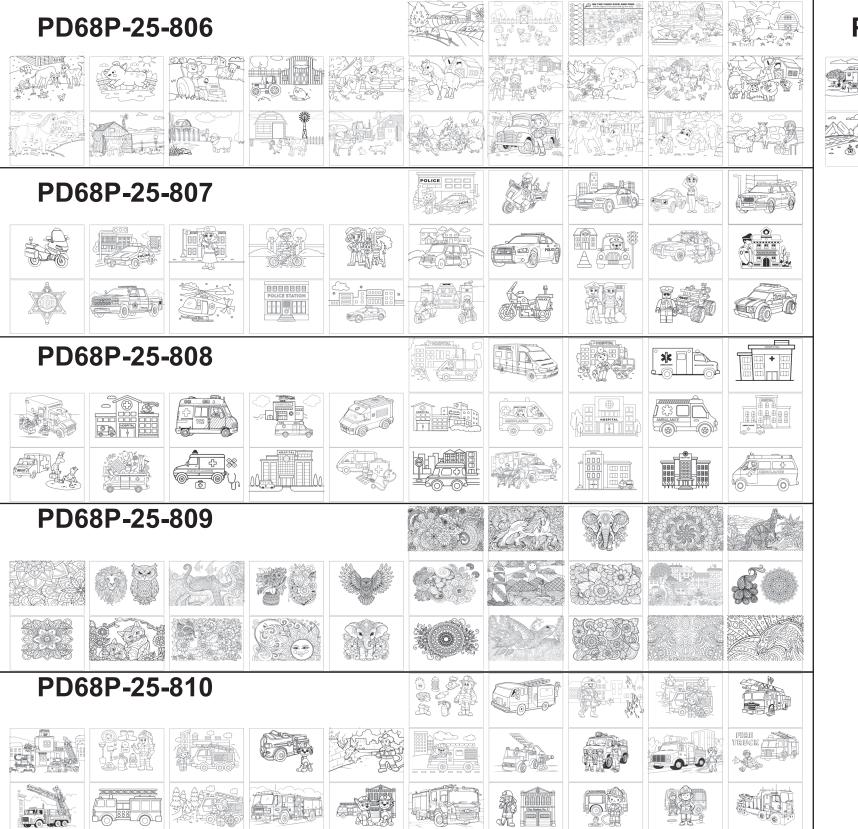
**Post-it** BRAND custom printed products

Promotional Products Artwork Template Coloring Book Artwork Options



#### Name: Post-it<sup>®</sup> Notes – See PD68P for template







Promotional Products Artwork Template Item PD68P

Adhesive Edge

# Coloring Book Stock Art Area

**Customer Print Area** 

#### **RESTRICTIONS/GUIDELINES:** For Pads

- Text minimum of 4pt. and not too thin. (5pt miminum for reversed)
- TM and ® minimum of 3 pt. (4pt reversed)
- Line thickness minimum of .25pt. (.5 pt for reversed copy)
- Recommended Screens for spot print 5-15%
- Recommended Screens for CMYK print 5-7%
- Bleeds should begin at the imprint margin and continue off, filling the minimum bleed margin.
- Logos, text or anything that needs to be guaranteed to print should be placed within the imprint margin.
- All Post-it® Notes and Cubes are printed on uncoated stock.
  Spot print should reference Pantone Uncoated Library (PMS-U)
  Digital print should be in CMYK or from Pantone Uncoated Library -please provide the uncoated PMS color/s on PO.

Name: Post-it<sup>®</sup> Notes — Full-Color Printing 6 x 8 Temp#: Full Color 6 x 8 Issue date: February 2024 3M.com/templates



**3**M

Imprint Margins


Customer Final Area: 8"W x 1"H Customer Imprint Area: 7.625"W x .8125

Customer Bleed Area: 8.25"W x 1.125"H Approximate Final Pad Size: 8"W x 5.812"H Approximate Imprint Area: 7 625"W x 5.437"

Approximate Imprint Area: 7.625"W x 5.437"H Approximate Bleed Area: 8.25"W x 6.062"H

Beneath each sheet is adhesive area






custom printed products

**Post-it** 

Promotional Products Artwork Template Coloring Book Artwork Options





## Coloring Book or Activity Book Stock Art Area

### **RESTRICTIONS/GUIDELINES:** For Pads

• Text - minimum of 4pt. and not too thin. (5pt miminum for reversed)

• TM and ® - minimum of 3 pt. (4pt reversed)

1

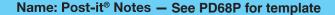
Т.

1

3M

- Line thickness minimum of .25pt. (.5 pt for reversed copy)
- Recommended Screens for spot print 5-15%
- Recommended Screens for CMYK print 5-7%
- Bleeds should begin at the imprint margin and continue off, filling the minimum bleed margin.
- Logos, text or anything that needs to be guaranteed to print should be placed within the imprint margin.
- All Post-it® Notes and Cubes are printed on uncoated stock.
  Spot print should reference Pantone Uncoated Library (PMS-U)
  & Digital print should be in CMYK or from Pantone Uncoated Library
  -please provide the uncoated PMS color/s on PO.

Name: Post-it<sup>®</sup> Notes — Full-Color Printing 6 x 8 Temp#: Full Color 6 x 8 Issue date: February 2024 3M.com/templates



### Promotional Products Artwork Template Item PD68P

Adhesive Edge

### Customer Print Area

Bleed Margins -Final Pad Size -Imprint Margins -

Customer Final Area: 4"W x 5.812"H Customer Imprint Area: 3.8125"W x .5.437 Customer Bleed Area: 4.125"W x 6.062"H

Approximate Final Pad Size: 8"W x 5.812"H Approximate Imprint Area: 7.625"W x 5.437"H Approximate Bleed Area: 8.25"W x 6.062"H

Beneath each sheet is adhesive area

